

email: info@riverside-furniture.com

Halbrooke Bedroom Assembly Instructions

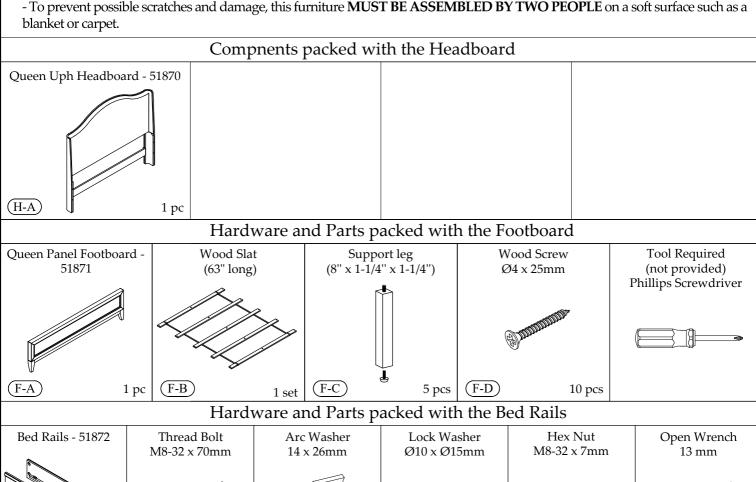
Page 1 of 3

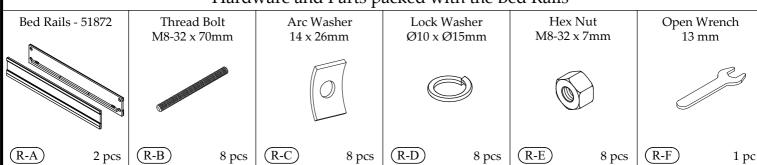
Made in Viet Nam

Queen Bed

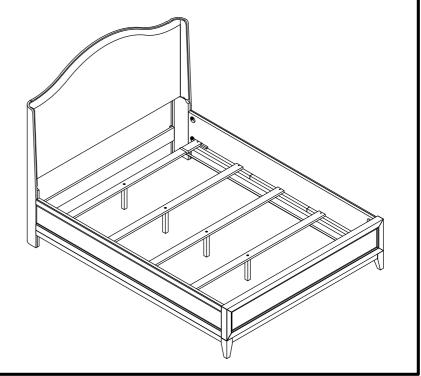
Warning:

- Be sure to check all pacQueen material carefully for small parts, which may have come loose inside the carton during shipment.
- To prevent possible scratches and damage, this furniture MUST BE ASSEMBLED BY TWO PEOPLE on a soft surface such as a





5/0 Queen Bed 51870 - 5/0 Uph Headboard 51871 - 5/0 Panel Footboard 51872 - 5/0-6/6 Bed Rails



Riverside

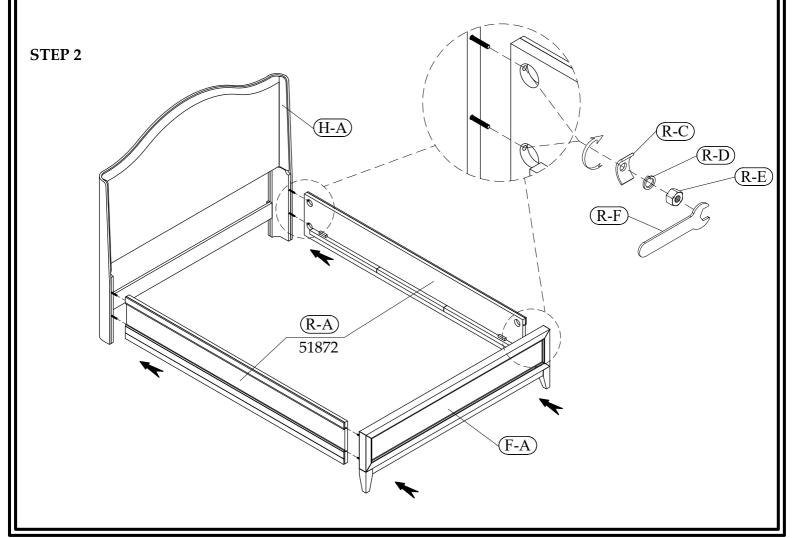
Halbrooke Bedroom Assembly Instructions

Page 2 of 3 Made in Viet Nam Queen Bed

email: info@riverside-furniture.com

STEP 1

(R-B) H-A) 51870 <u>F-A</u> 51871



Riverside

email: info@riverside-furniture.com

Halbrooke Bedroom Assembly Instructions Page 3 of 3

Made in Viet Nam

Queen Bed



